

	DATE:	PF取:	P.		
					COMMENTS:
		SD & 841	PRODUCT TYPE: TEFC EQP III SD & 841	PROI	FRAME SIZE:
	Hz:	RPM(SYN.):	VOLTAGE:		P.O. NO.:
TAG NO's.:			MOTOR MODEL NO.:		CUSTOMER:

×

AUX. BOXES)

BEARING RTD's

×

PRELIMINARY CERTIFIED SPACE HEATER AUX. BOX

STANDARD (NO RTD AUX. BOX

DO NOT USE FOR CONSTRUCTION, INSTALLATION, OR APPLICATION PURPOSES UNLESS THE DRAWING IS MARKED AS CERTIFIED TOSHIBA RESERVES THE RIGHT TO MAKE CHANGES OF TECHNICAL IMPROVEMENT AND THE DATA MAY CHANGE WITHOUT NOTICE

TOSHIBA INTERNATIONAL CORPORATION

TOTALLY—ENCLOSED FAN—COOLED HORIZONTAL FOOT—MOUNTED 3 PHASE INDUCTION MOTOR F1 ASSEMBLY

# 

VISIT OUR WEBSITE AT: www.toshiba.com/ind



Issued Date	6/28/2024	Transmit #	
Issued By	dschoeck	Issued Rev	

## **TYPICAL MOTOR PERFORMANCE DATA**

Model: 3006SDSC41A-R

HP	kW	Pole	FL RPM	Frame	Voltage	Hz	Phase	FL Amps
300	224	6	1185	B449T	575	60	3	288
Enclosure	IP	Ins. Class	S.F.	Duty	NEMA Nom. Eff.	NEMA Design	kVA Code	Ambient (°C)
TEFC	54	F	1.15	CONT	95.8	В		40 C

Load	HP	kW	Amperes	Efficiency (%)	Power Factor (%)
Full Load	300.00	223.7	288	95.9	81.3
¾ Load	225.00	167.8	228	95.3	77.4
½ Load	150.00	111.9	175	93.7	68.4
1/4 Load	75.00	55.9	134	88.7	47.1
No Load			115.6		2.8
Locked Rotor			1894		23.2

	Torque	е		Rotor wk²
Full Load	Locked Rotor	Pull Up	Break Down	Inertia
(lb-ft)	(% FLT)	(% FLT)	(% FLT)	(lb-ft²)
1330	165	115	290	207.92

Safe Stall	Time(s)	Sound			Approx. Motor Weight
Cold	Hot	Pressure			Approx. Motor Weight
Oolu	1100	dB(A) @ 1M	DE	NDE	(lbs)
35	15	82	NU322C3	6318C3	

\*Bearings are the only recommended spare part(s).

Motor Options: Product Family:EQP Global SD Mounting:Footed,Shaft:T Shaft

Customer	
Customer PO	
Sales Order	
Project #	

Tag:

All characteristics are average expected values.

	TOSHIBA INTEI	RNATIONAL CORPORATION ·	HOUSTON, TEXAS U.S.A.		
Engineering	Jrodrigu	Doc. Written By	D. Suarez	Doc.# / Rev	MPCF-1119 / 0
Engr. Date	6/14/2024	Doc. Approved By	M. Campbell	Doc. Issued	6/8/2011



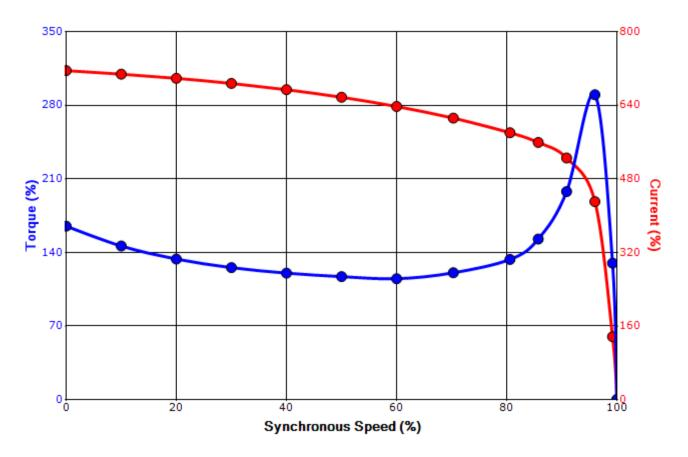
Issued Date	6/28/2024	Transmit #	
Issued By	dschoeck	Issued Rev	

# SPEED TORQUE/CURRENT CURVE

Model: 3006SDSC41A-R

HP	kW	Pole	FL RPM	Frame	Voltage	Hz	Phase	FL Amps
300	224	6	1185	B449T	575	60	3	288
Enclosure	IP	Ins. Class	S.F.	Duty	NEMA Nom. Eff.	NEMA Design	kVA Code	Ambient (°C)
TEFC	54	F	1.15	CONT	95.8	В		40 C
Locked Rotor	Rotor wk <sup>2</sup>	Torque						
	Inertia	Full Load	Locked	Rotor	Pull Up	)	Break	Down
Amps (Ib-ft²) (Ib-ft) (%)		(%)		(%	<b>%)</b>			
1894	207.92	1330	16	5	115		29	90

# Design Values





Customer	wk² Load Inertia (Ib-f	2) -
Customer PO	Load Typ	е -
Sales Order	Voltage (%	6) 100
Project #	Accel. Tim	е -

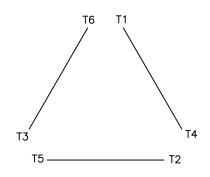
Tag:

All characteristics are average expected values.

	TOSHIBA INTEI	RNATIONAL CORPORATION ·	HOUSTON, TEXAS U.S.A.		
Engineering	Jrodrigu	Doc. Written By	D. Suarez	Doc.# / Rev	MPCF-1121 / 0
Engr. Date	6/14/2024	Doc. Approved By	M. Campbell	Doc. Issued	6/8/2011

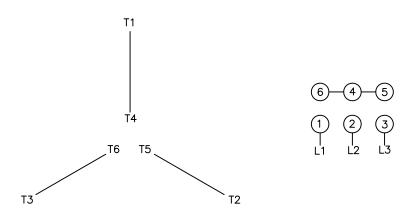
# Motor Connection Diagrams 6 Leads

# Across the Line Starting / Run - Delta:





# Alternate Starting Connection - Wye:



Switch L1 and L2 to reverse rotation



Issued Date:	6/28/2024	Transmit #:	
Issued By:	dschoeck	Issued Rev:	

### **SPARE PARTS LIST\***

Model: 3006SDSC41A-R

HP	kW	Pole	FL RPM	Frame	Voltage	Hz	Phase	FL Amps
300	224	6	1185	B449T	575	60	3	288
Enclosure	IP	Ins. Class	S.F.	Duty	NEMA Nom. Eff.	NEMA Design	kVA Code	Ambient (°C)
TEFC	54	F	1.15	CONT	95.8	В		40 C

 Bearings DE
 NU322C3 / 110RU03M3OX

 Bearings NDE
 6318C3 / 90BC03J3OX

\*Bearings are the only recommended spare part(s).

Other than the grease used for regreasable bearings and the oil used for oil-lubricated bearings, Toshiba advises that there are no "use" parts. The only insurance spares that Toshiba suggests for these squirrel-cage induction motors are industry-standard and commercially available off-the-shelf bearings as noted above.

Motor components such as terminal boxes, fan covers and other machined parts are available on special request. In these cases, please advise our order entry department of the model and serial numbers found on the motor nameplate and a description of the needed components. With this information they will be able to furnish the current part number, price and availability.

Note: Our internal part numbers are subject to change without notice and are not published.

Customer	
Customer PO	
Sales Order	
Project #	

Tag:

All characteristics are average expected values.

TOSHIBA INTERNATIONAL CORPORATION · HOUSTON, TEXAS U.S.A.							
Engineering	Jrodrigu	Doc. Written By	D. Suarez	Doc.#/Rev	MPCF-1125 / 0		
Engr. Date	6/14/2024	Doc. Approved By	M. Campbell	Doc. Issued	6/8/2011		